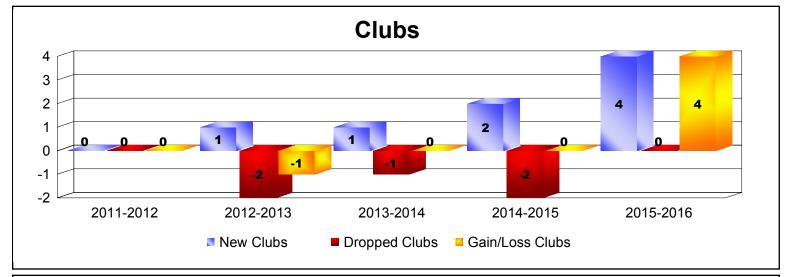
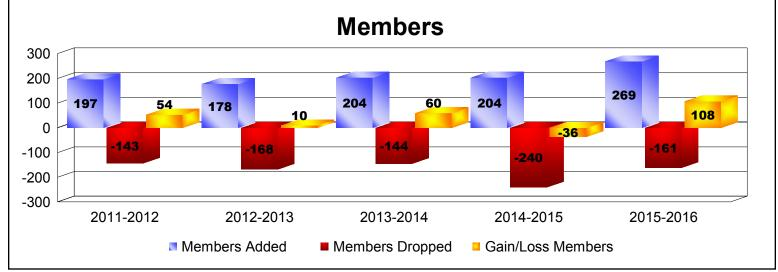
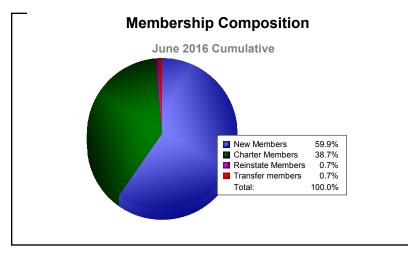
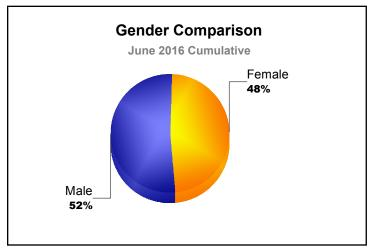
District R 1 As of June 2016 Cumulative

Year	New Clubs	Dropped Clubs	Gain/ Loss Clubs	New Members	Charter Members	Reinstate Members	Transfer Members	Total Member Added	Total Members Dropped	Gain/ Loss Members
2011-2012	0	0	0	183	0	12	2	197	-143	54
2012-2013	1	-2	-1	144	28	3	3	178	-168	10
2013-2014	1	-1	0	150	23	26	5	204	-144	60
2014-2015	2	-2	0	155	45	4	0	204	-240	-36
2015-2016	4	0	4	161	104	2	2	269	-161	108
Average	2	-1	1	159	40	9	2	210	-171	39









MBR0065 Page 1 of 1 9/15/2016 10:42:12AM